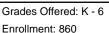


2011-12 School Quality Snapshot

Rosedell Elementary

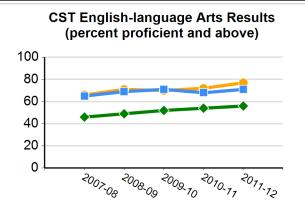
Saugus Union

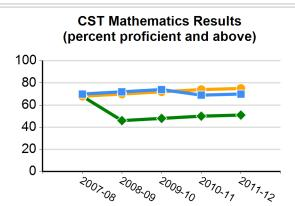
27853 Urbandale Ave., Saugus, CA 91350

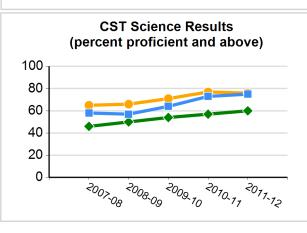


Charter: No Title I Funded: No

CDS Code: 19-64998-6022693







California Department of Education

Report Generated: October 8, 2012

California's Academic Performance Index (API)		
2012 Growth API	868	
State Rank	8	
Similar Schools Rank	3	
2011-12 Growth from Prior Year	9	
Met Schoolwide Growth Target	Yes	
All Student Groups Met Target	Yes	
API Subgroup Performance - 2012 API Growth		

API Subgroup Performance - 2012 API Growth			
	Met Target	Growth	
African American or Black			
American Indian or Alaska Native			
Asian			
Filipino			
Hispanic or Latino	Yes	4	
Native Hawaiian or Pacific Islander			
White	Yes	15	
Two or More Races			
English Learners			
Socioeconomically Disadvantaged	Yes	45	
Students with Disabilities			
Green = Student group met target			

Green = Student group met targer

Red = Student group did not meet target

Blue = Student group is not numerically significant

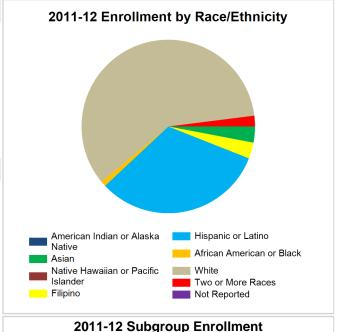
-- = Not enough students to report

CHART LEGEND:

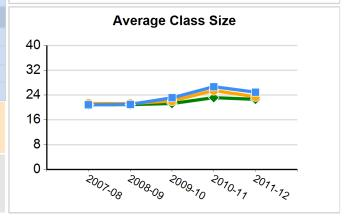


CST: CA Standards Test **CDS**: County-district-school

School and/or district information will not be displayed when data are not available or when data are representing fewer than 11 students.



English Learners 8% Socioeconomically Disadvantaged 19% Students with Disabilities 10%



STATE OF CAUTOMIN

2011-12 School Quality Snapshot

Rosedell Elementary

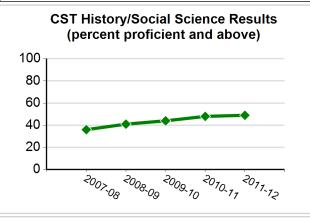
Saugus Union

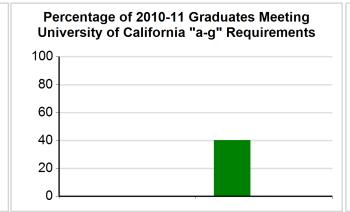
27853 Urbandale Ave., Saugus, CA 91350

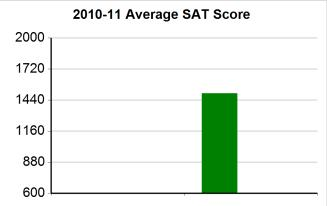
Grades Offered: K - 6 Enrollment: 860

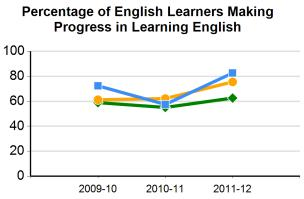
Charter: No Title I Funded: No

CDS Code: 19-64998-6022693

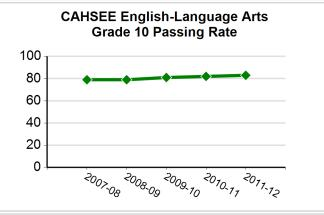


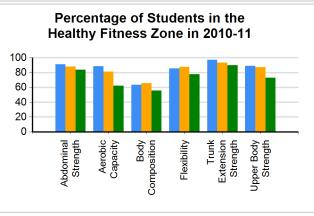


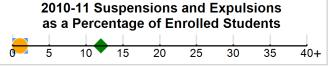











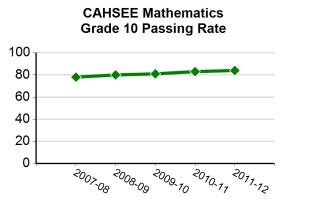




* Only two years of data are available

CAHSEE: CA High School Exit Examination **CST**: CA Standards Test

School and/or district information will not be displayed when data are not available or when data are representing fewer than 11 students.



California Department of Education Report Generated: October 8, 2012